APSS-APPOS 2021 Virtual Meeting

On-demand Streaming: Guidance for Q&As

How to Participate in the On-demand Streaming Q&A

Step 1: Please log-in to your "Virtual Meeting and Congress Registration Page".



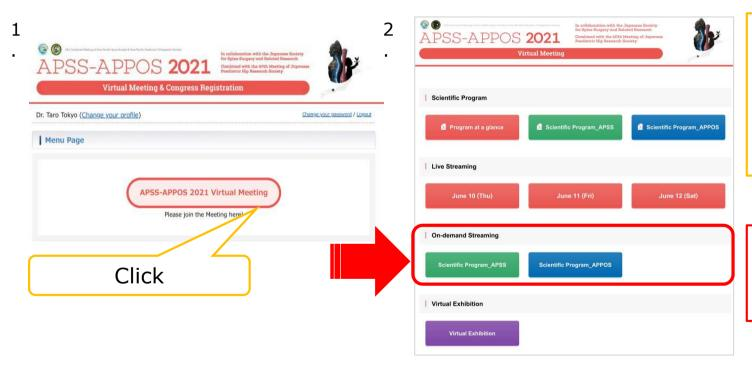
- Please log-in with your ID (E-mail)/PW at the URL below.
- *Your ID/PW is the same as the one used for the Congress Registration.
- URL: https://www3.e-
 kenkyu.com/apss appos2021/signin



- If you forget your password, please click on "Forgot Password?".
- *An email to reset your password will be sent to your email.

How to Participate in the On-demand Streaming Q&A

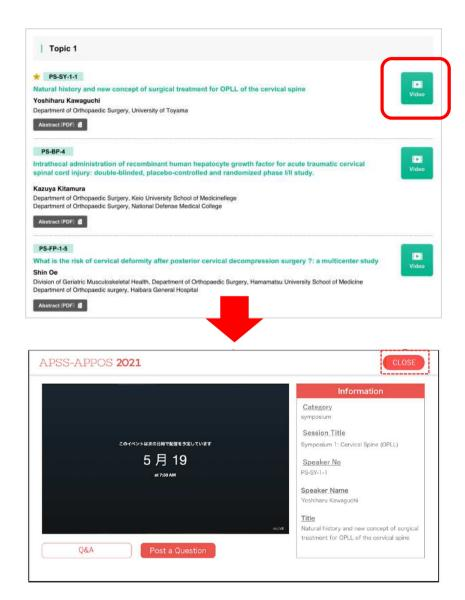
Step 2: After accessing the "Virtual Meeting" page, please make your On-demand Streaming selection.



After logging-in:

- Click on the "APSS-APPOS 2021 Virtual Meeting" button,
- · then a menu page will be shown.

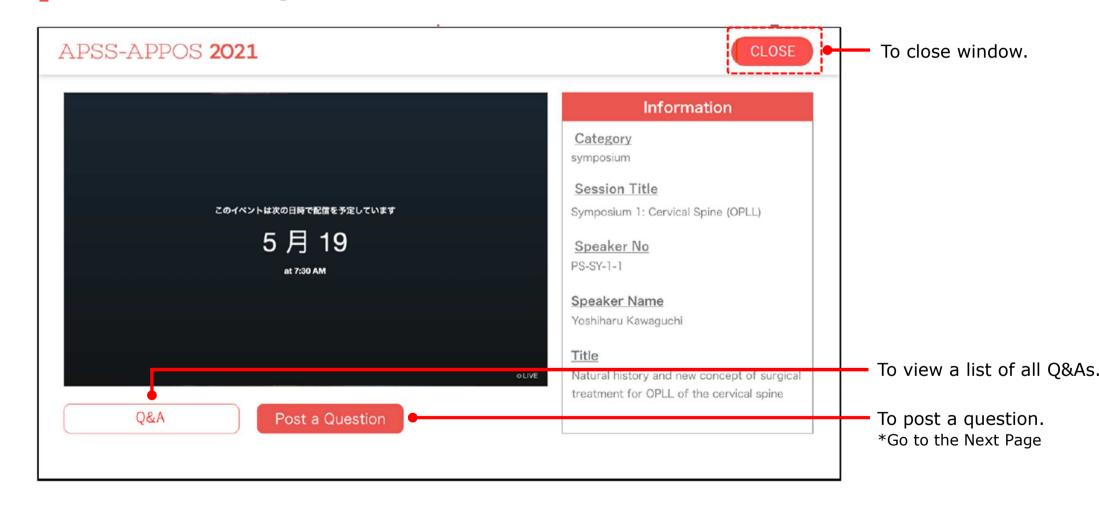
 From these buttons, you may view On-demand Streaming Program presentations and abstracts.



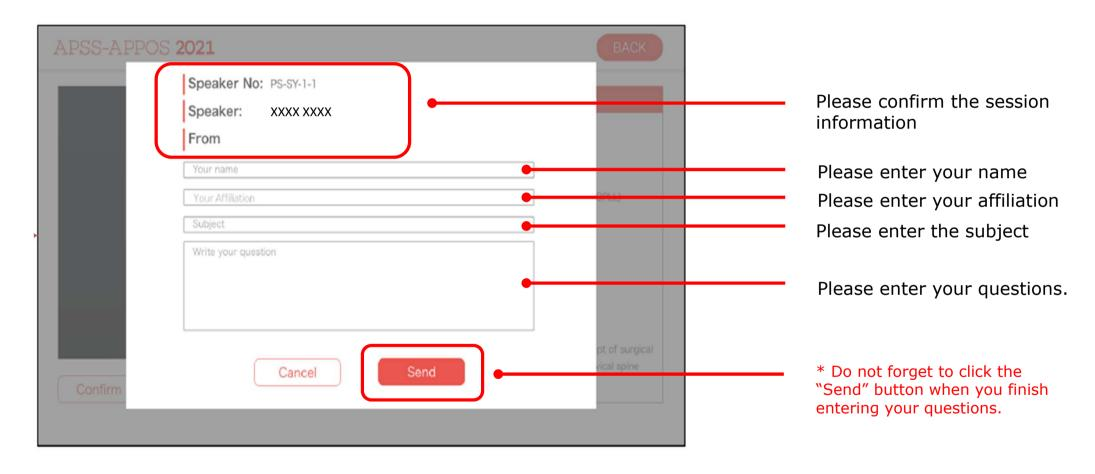
Step 3: Choose the presentation you are interested in.

 Click the green "Video" button to view the presentation data, and you will be taken to the viewing screen.

How to Post Questions



Posting your Questions




How to Answer Questions

When a question regarding your presentation is received, you will be sent a notification email. Please log-in to the Q&A page for Speakers with your LOGIN ID/PW and answer the question.

▼ Designated Page for Speakers to Answer Questions

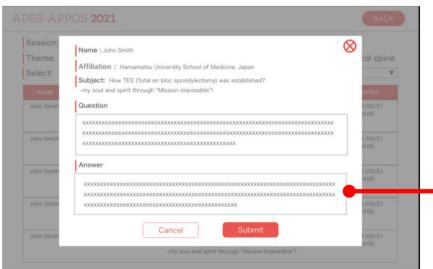
APSS-APPOS 2021



- Please log-in with your LOGIN ID/PW, which will be in the notification email.
- If you have more than one presentation, please note that a different LOGIN ID/PW for each presentation will be sent.

*When answering questions, please be sure to use the LOGIN ID/PW designated for each presentation.



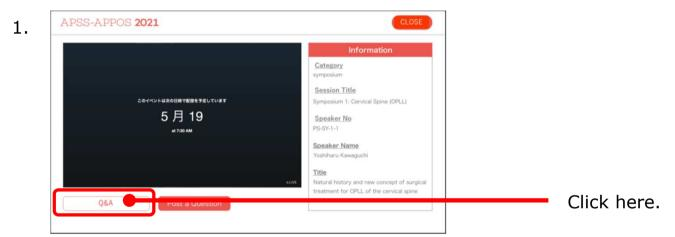


Click the "REPLY" button, and the screen to answer the question will appear.

After entering your answer, please be sure to click the "Submit" button.

How to Confirm Q&As

You can confirm questions and answers from the "Q&A" button.







After selecting the session, click on the "DONE" button to view the Question and Answer.

4.



You may view the Question and Answer here.